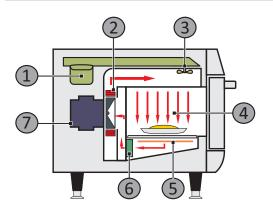


Project _	
Item No	
Quantity _	

# Copa Express (Single Mag) Speed Oven





- 1. Magnetron
- 2. Impingement Heater
- 3. Stirrer
- 4. Impinged Air
- 5. IR Heater
- 6. Catalytic Converter
- 7. Blower Motor

#### **PERFORMANCE**

- The Copa Express speed oven is indicated to finishing fresh, chilled or frozen food, with excellent taste, visual and crispness results. The impinged air convection technology combined with microwave enables cooking food up to ten times faster than traditional processes.
- The most compact speed oven with the largest capacity on the market. Its compact structure allows it to occupy less area in the workbench. The Copa Express is the only one in the category that accepts GN's 1/2 (325mmx 265mm).

#### **FEATURES**

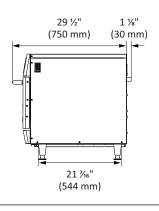
- Up to 1024 recipes, with 8 steps each, divided by 16 groups.
- USB port to upload/download recipes.
- Easy to clean.
- Adjustable temperature from 86F (30C) to 530F (276C).
- User friendly Interface.
- Cool to the touch exterior.
- Independently controlled of air speed, microwave and infrared.
- Constructed from AISI430 (exterior) and AISI304 (interior)
- · Stainless Steel.
- Ventless system with easy removable catalytic filter.
- Allows the use of metal pans.
- Manual mode for on-the-fly cooking.
- Warranty 1 year parts and labor.

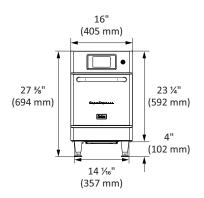
## **INCLUDED ACCESSORIES**

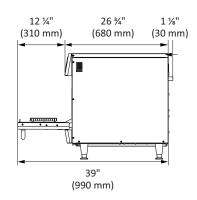
- Panini Style Grill Plate;
- Aluminum Pan:
- Aluminum Paddle;
- Solid PTFE Basket;
- USB Flash Drive.

## Pr/TIC/

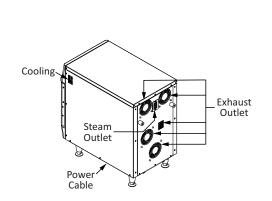
## PRODUCT DIMENSIONS

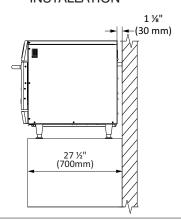


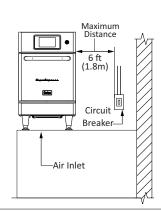




## **INSTALLATION**







## **ELECTRICAL SPECIFICATIONS**

Ensure that the electrical characteristics of the building network are in accordance with the technical specifications located on the data badge located on rear panel of the unit.

The outlet should be located no more than 6ft  $\!/$  1.8m away from the unit.

This unit must be properly grounded to avoid electrical shock. This unit is equipped with a 3-prong plug. This plug must be connected to a properly installed and grounded outlet.

In the event of an electrical short, properly grounding the unit reduces the risk of electrical shock by grounding the electrical current.

The building electrical is the customer's responsibility.

Region	Voltage (V)	Phases	Freq. (Hz)	Power (kW)	Circuit Breaker (A)	Cable	;	Socket
Europe	230	Single	50	3.4	16	3x4mm²	16A (2P+E)	₩ S

## **GENERAL INSTRUCTIONS**

The oven must be installed on a base or counter that supports the weight of the unit (approximately 174 lbs. / 79 kg)

For proper ventilation, a minimum space of 1" (25mm) between the sides of the oven and the wall and 1 %" (30mm) between the back of the oven and the wall.

Do not block the air inlets and exhaust outlets located on the bottom and rear of the oven.

It is not recommended for the unit to be positioned near stoves, deep fryers, hot plates and other equipment that releases fat, fumes and heat.

The oven must be installed at a leveled and ventilated location. Improper installation may void the equipment warranty.

## **DIMENSIONS**

Copa Express	Product Dimensions				Boxed Product Dimensions				
	Height	Width	Depth	Weight	Height	Width	Depth	Weight	
	27 %" 694mm	16" 405mm	30 ¾" 780mm	174lbs 79kg	31 ½" 800mm	16 ¾" 426mm	32" 813mm	220lb 100kg	
Chamber Dimensions	Capacity		Height		Width		Depth		
	0.61 cu.ft 17.5L		7 ¼" 183mm		13 ½" 336mm		11 ¼" 287mm		
	Left Side			Back			Right Side		

 Wall
 Left Side
 Back
 Right Side

 Clearance
 1"
 0"
 1"

 25mm
 0mm
 25mm